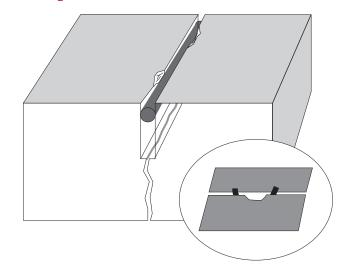
## Repairing Concrete Joint Edge Spals and Chips with Rapid Refloor

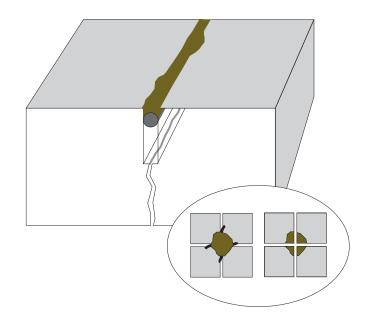
Place backer rod just below the bottom profile of edge spalling along running joint.

If spal being repaired is isolated, place backer rod in "u" shape surrounding both sides of spal.



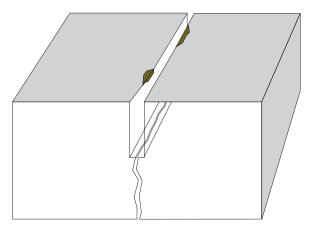
Slightly overfill area with Rapid Refloor in color matching concrete surface. Allow to cure.

Grind excess off surface to flush.



Re-saw cut original joint using diamond blade. Spals should now be filled/restored.







800.223.MM80

www.metzgermcguire.com